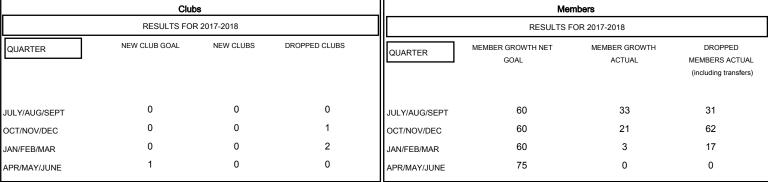


MONTHLY MEMBERSHIP PROGRESS REPORT

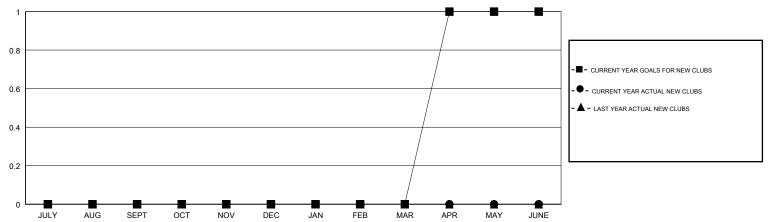
District 201Q2

Results as of: 01/31/2018

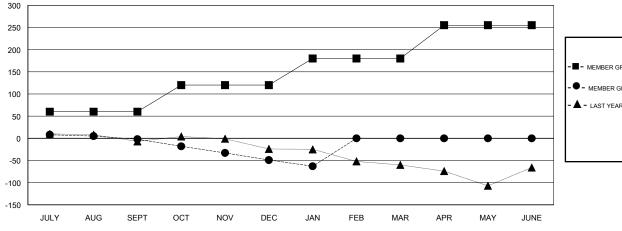
ANN ELDRIDGE **LOCATION AUSTRALIA GMT CA**



GOALS AND ACTUAL NEW CLUBS CUMULATIVE



GOALS AND ACTUAL MEMBERS CUMULATIVE



-■- MEMBER GROWTH NET GOAL	
- ● - MEMBER GROWTH ACTUAL	
- ▲ - LAST YEAR MEMBERSHIP ACTUAL	

DROPPED CLUBS: 3	
DROPPED MEMBERS	
DECEASED	10
CLUB CANCELLED	6
OTHER	94
TOTAL	110

21 CLUBS OF 66 ADDED 1 OR MORE	
NEW MEMBERS	

NEW MEMBERS	MALE FEMALE Women Percentage	709 (61.76%) 439 (38.24%) Fiscal Year Goal: 40%	
CLICK HERE FOR CUMULATIVE	TOTAL FAMILY UNIT	MEMBERS	184
MEMBERSHIP DATA	FAMILY MEMBERS PA	AYING HALF	93

GENDER DISTRIBUTION